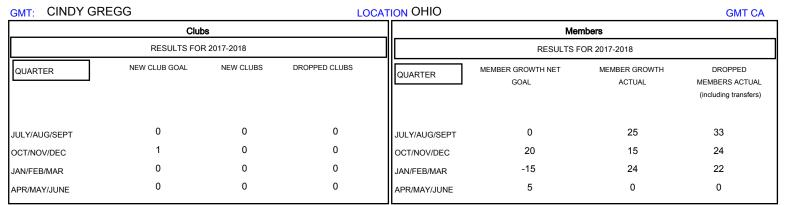
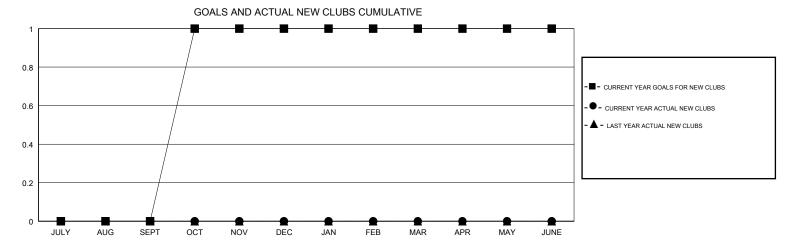


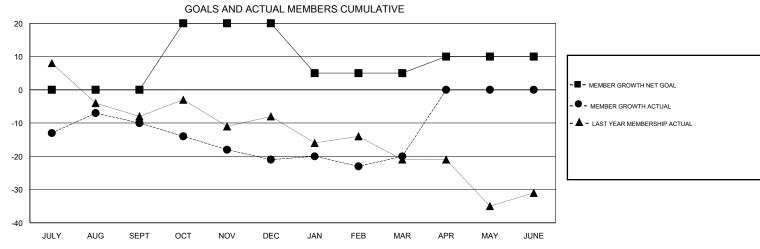
MONTHLY MEMBERSHIP PROGRESS REPORT

District 13 OH7

Results as of: 03/31/2018







DROPPED CLUBS: 0 DROPPED MEMBERS		27 CLUBS OF 55 ADDED 1 OR MORE NEW MEMBERS	GENDER DISTRIBUTION MALE 1,002 (67.79%) FEMALE 476 (32.21%) Women Percentage Fiscal Year Goal: 34%	
DECEASED	13	CLICK HERE FOR CUMULATIVE MEMBERSHIP DATA	TOTAL FAMILY UNIT MEMBERS	356
CLUB CANCELLED OTHER	0 66		FAMILY MEMBERS PAYING HALF	179
TOTAL	79			